



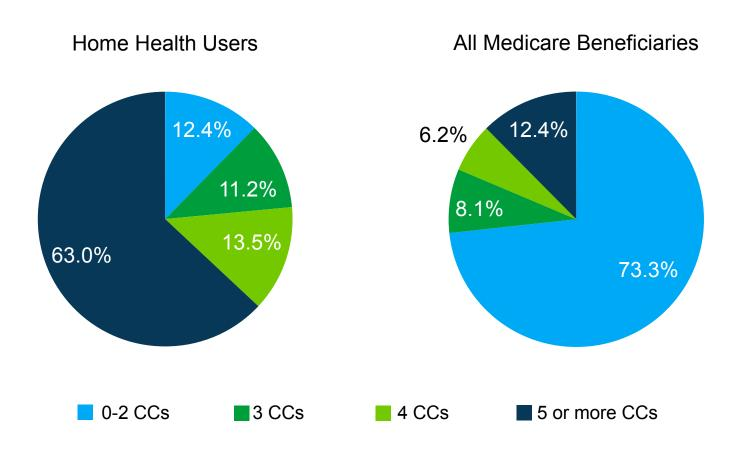


Prevalence of Chronic Conditions Among Home Health Users, By State: Prepared for the Alliance for Home Health Quality and Innovation

November 2014 avalere.com

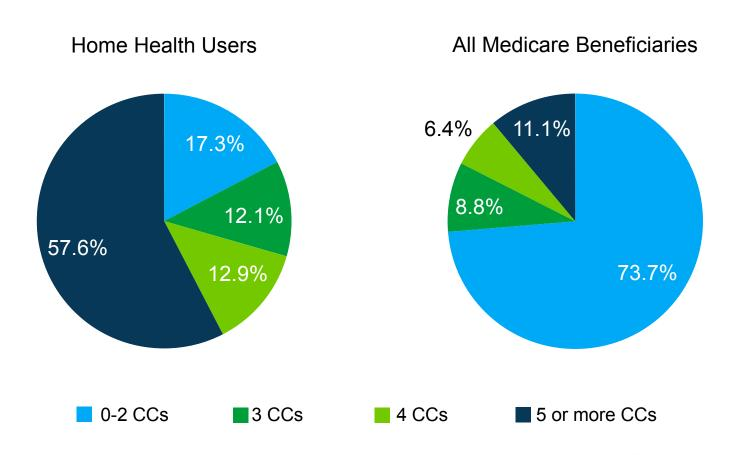
Prevalence of Chronic Conditions Among Home Health Users, Alabama

Percentage of Home Health Users by Number of Chronic Conditions (CCs) Compared to all Medicare Beneficiaries, 2012



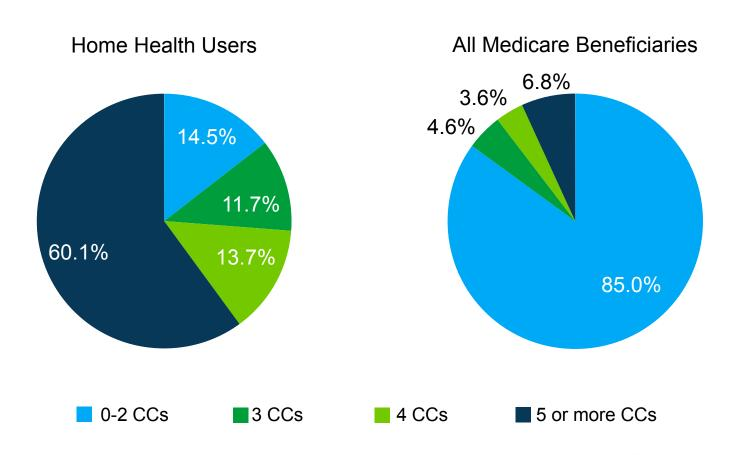
Prevalence of Chronic Conditions Among Home Health Users, Alaska

Percentage of Home Health Users by Number of Chronic Conditions (CCs) Compared to all Medicare Beneficiaries, 2012



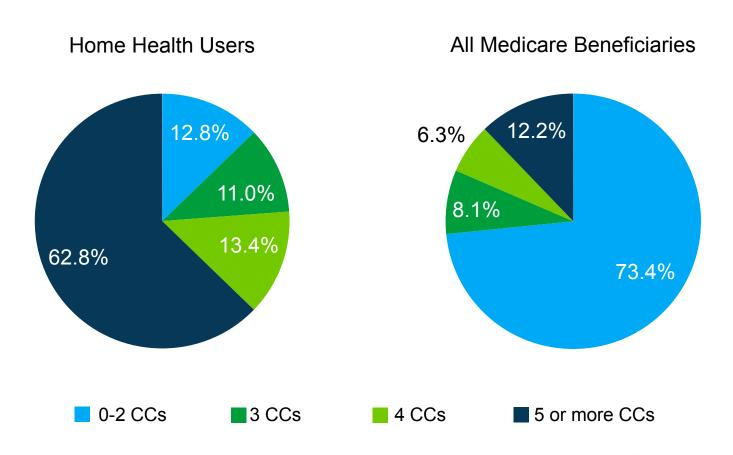
Prevalence of Chronic Conditions Among Home Health Users, Arizona

Percentage of Home Health Users by Number of Chronic Conditions (CCs) Compared to all Medicare Beneficiaries, 2012



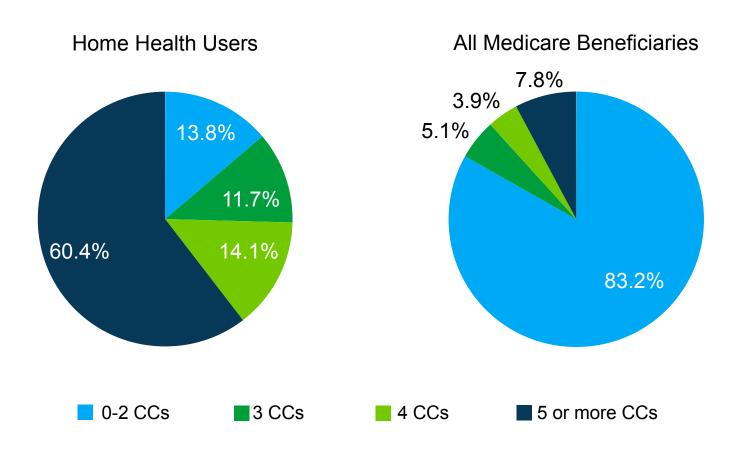
Prevalence of Chronic Conditions Among Home Health Users, Arkansas

Percentage of Home Health Users by Number of Chronic Conditions (CCs) Compared to all Medicare Beneficiaries, 2012



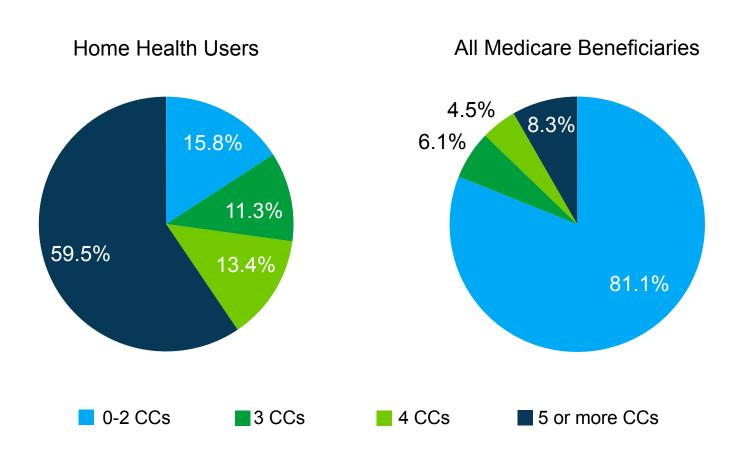
Prevalence of Chronic Conditions Among Home Health Users, California

Percentage of Home Health Users by Number of Chronic Conditions (CCs) Compared to all Medicare Beneficiaries, 2012



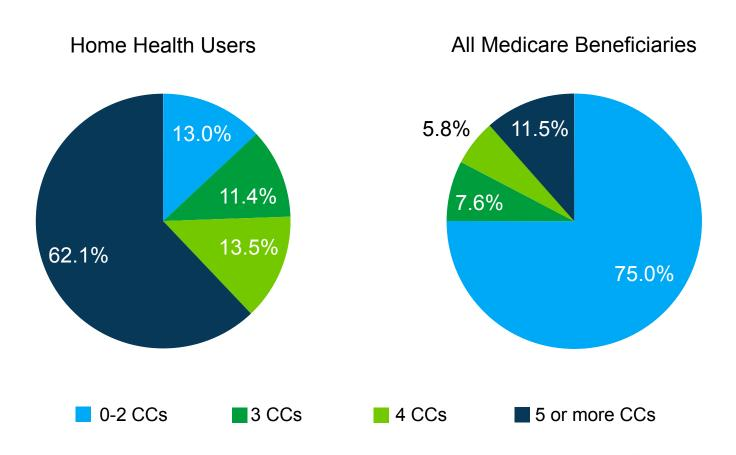
Prevalence of Chronic Conditions Among Home Health Users, Colorado

Percentage of Home Health Users by Number of Chronic Conditions (CCs) Compared to all Medicare Beneficiaries, 2012



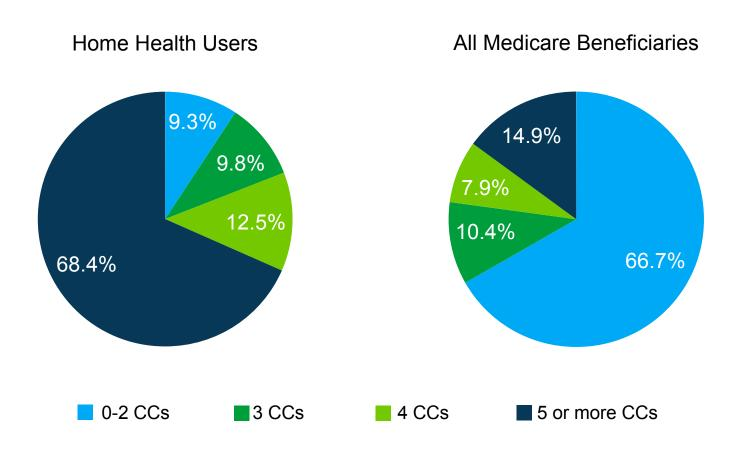
Prevalence of Chronic Conditions Among Home Health Users, Connecticut

Percentage of Home Health Users by Number of Chronic Conditions (CCs) Compared to all Medicare Beneficiaries, 2012



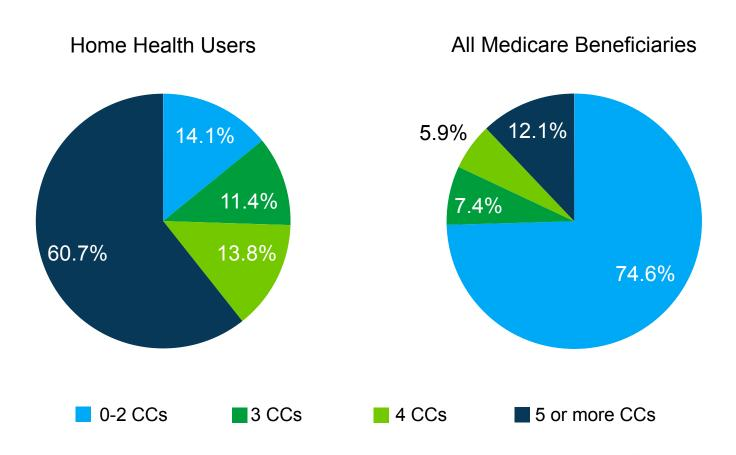
Prevalence of Chronic Conditions Among Home Health Users, Delaware

Percentage of Home Health Users by Number of Chronic Conditions (CCs) Compared to all Medicare Beneficiaries, 2012



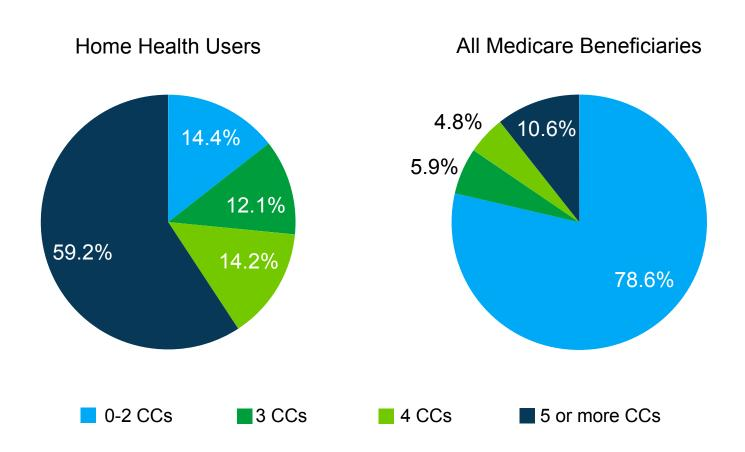
Prevalence of Chronic Conditions Among Home Health Users, District of Columbia

Percentage of Home Health Users by Number of Chronic Conditions (CCs) Compared to all Medicare Beneficiaries, 2012



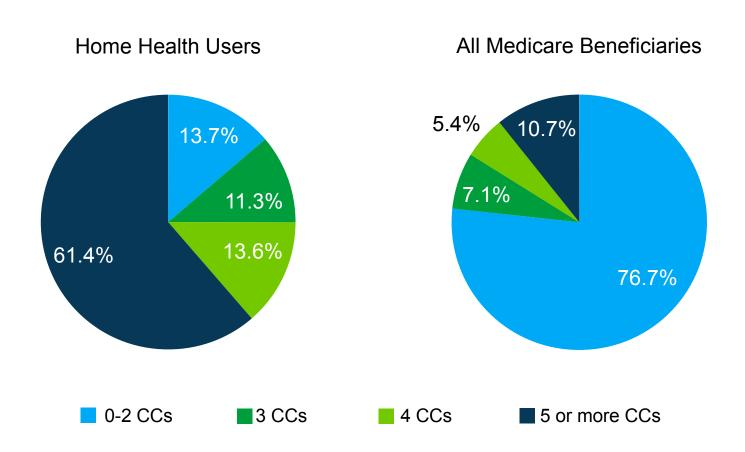
Prevalence of Chronic Conditions Among Home Health Users, Florida

Percentage of Home Health Users by Number of Chronic Conditions (CCs) Compared to all Medicare Beneficiaries, 2012



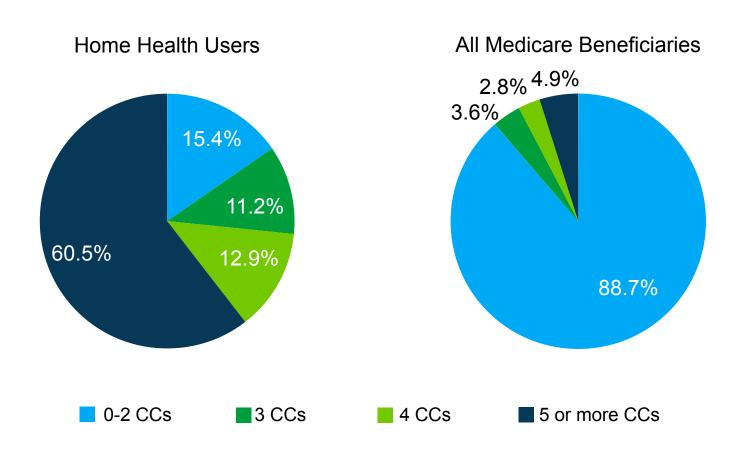
Prevalence of Chronic Conditions Among Home Health Users, Georgia

Percentage of Home Health Users by Number of Chronic Conditions (CCs) Compared to all Medicare Beneficiaries, 2012



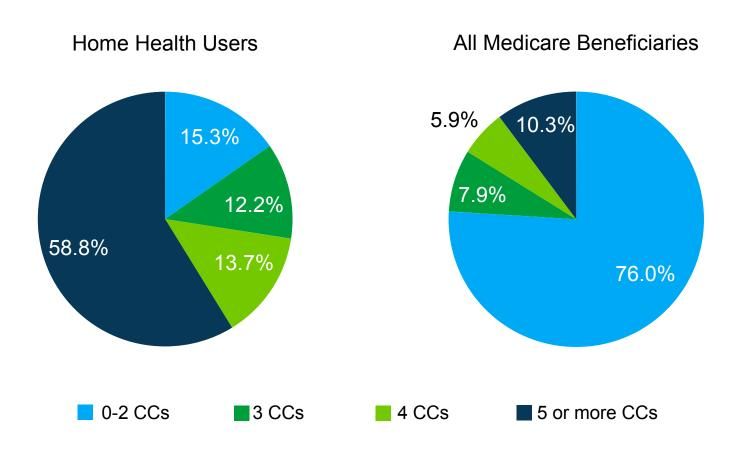
Prevalence of Chronic Conditions Among Home Health Users, Hawaii

Percentage of Home Health Users by Number of Chronic Conditions (CCs) Compared to all Medicare Beneficiaries, 2012



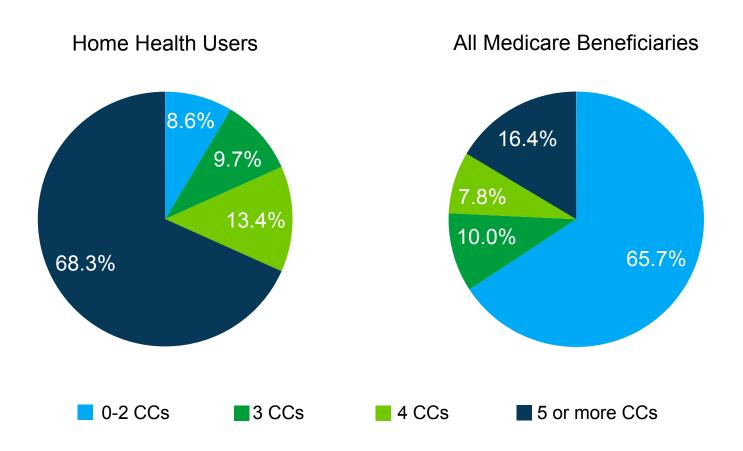
Prevalence of Chronic Conditions Among Home Health Users, Idaho

Percentage of Home Health Users by Number of Chronic Conditions (CCs) Compared to all Medicare Beneficiaries, 2012



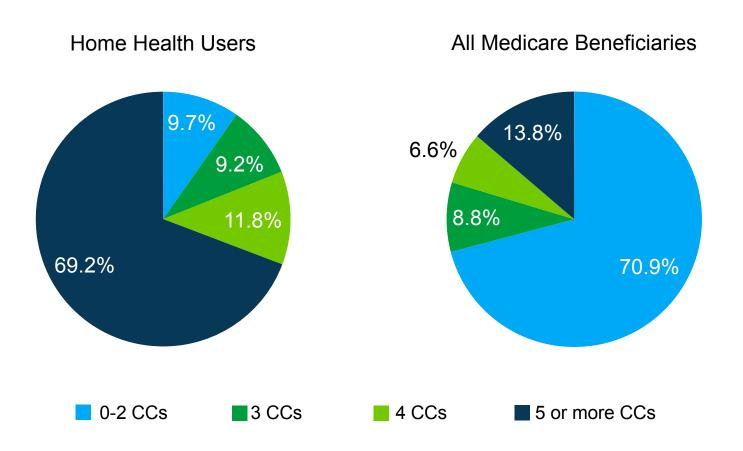
Prevalence of Chronic Conditions Among Home Health Users, Illinois

Percentage of Home Health Users by Number of Chronic Conditions (CCs) Compared to all Medicare Beneficiaries, 2012



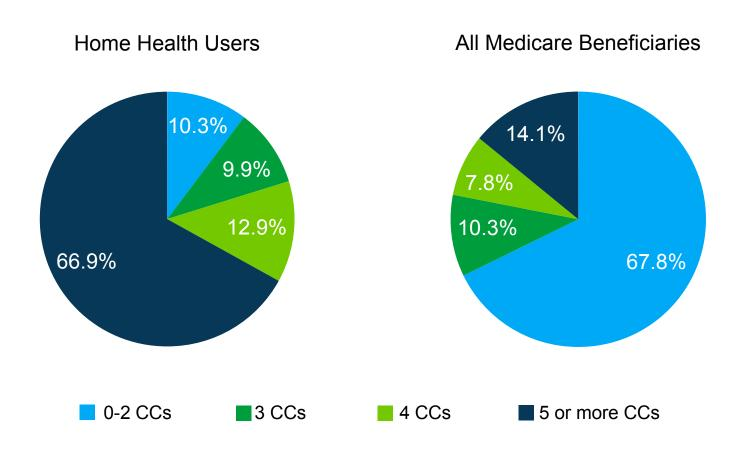
Prevalence of Chronic Conditions Among Home Health Users, Indiana

Percentage of Home Health Users by Number of Chronic Conditions (CCs) Compared to all Medicare Beneficiaries, 2012



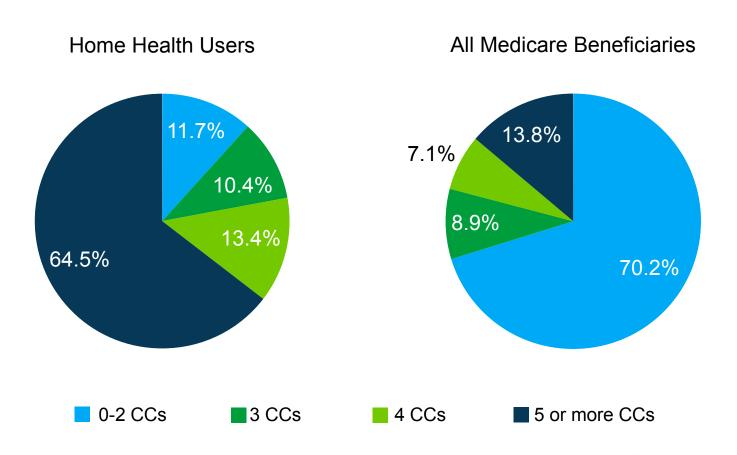
Prevalence of Chronic Conditions Among Home Health Users, Iowa

Percentage of Home Health Users by Number of Chronic Conditions (CCs) Compared to all Medicare Beneficiaries, 2012



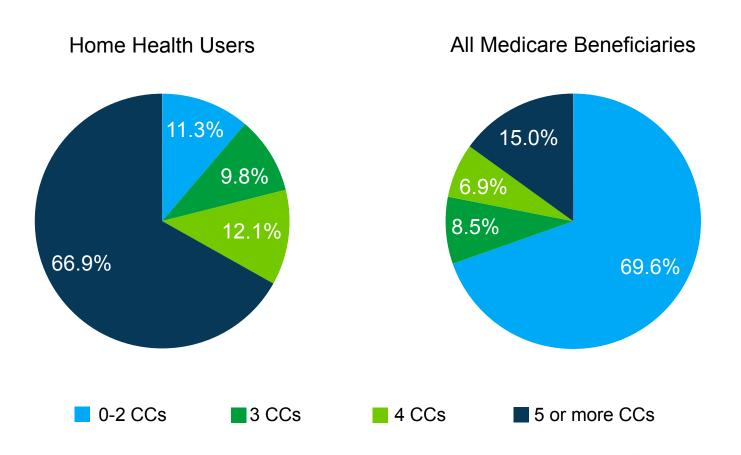
Prevalence of Chronic Conditions Among Home Health Users, Kansas

Percentage of Home Health Users by Number of Chronic Conditions (CCs) Compared to all Medicare Beneficiaries, 2012



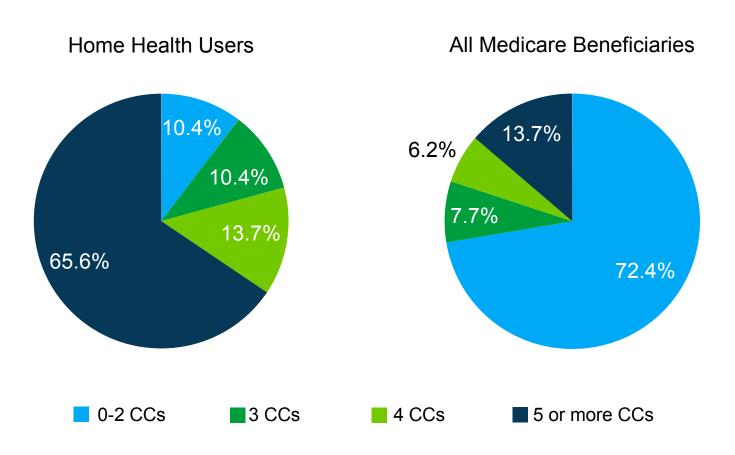
Prevalence of Chronic Conditions Among Home Health Users, Kentucky

Percentage of Home Health Users by Number of Chronic Conditions (CCs) Compared to all Medicare Beneficiaries, 2012



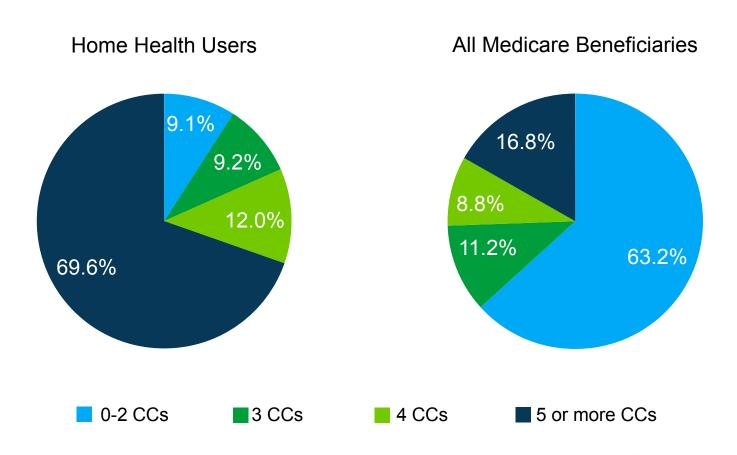
Prevalence of Chronic Conditions Among Home Health Users, Louisiana

Percentage of Home Health Users by Number of Chronic Conditions (CCs) Compared to all Medicare Beneficiaries, 2012



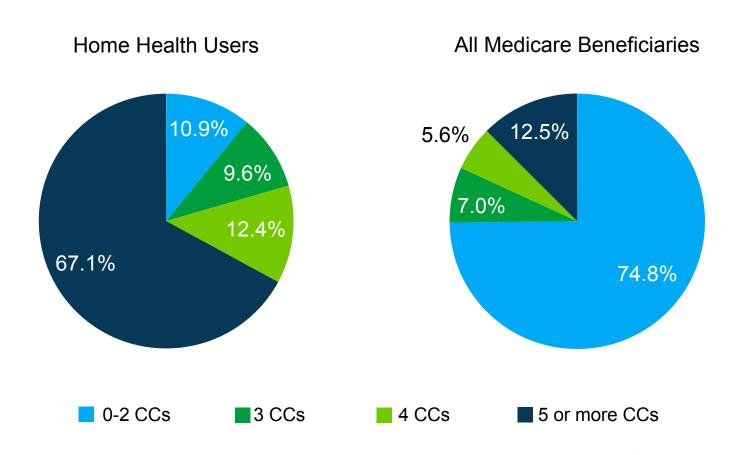
Prevalence of Chronic Conditions Among Home Health Users, Maine

Percentage of Home Health Users by Number of Chronic Conditions (CCs) Compared to all Medicare Beneficiaries, 2012



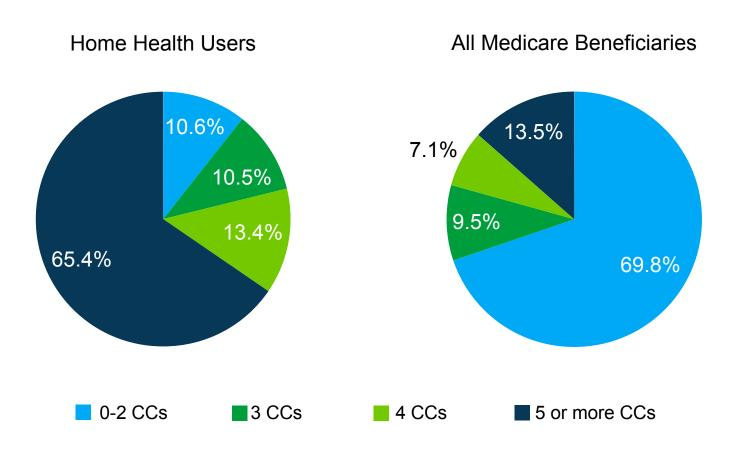
Prevalence of Chronic Conditions Among Home Health Users, Maryland

Percentage of Home Health Users by Number of Chronic Conditions (CCs) Compared to all Medicare Beneficiaries, 2012



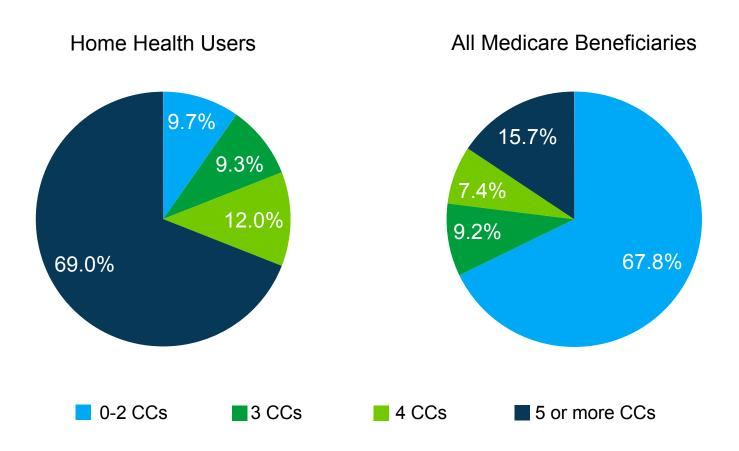
Prevalence of Chronic Conditions Among Home Health Users, Massachusetts

Percentage of Home Health Users by Number of Chronic Conditions (CCs) Compared to all Medicare Beneficiaries, 2012



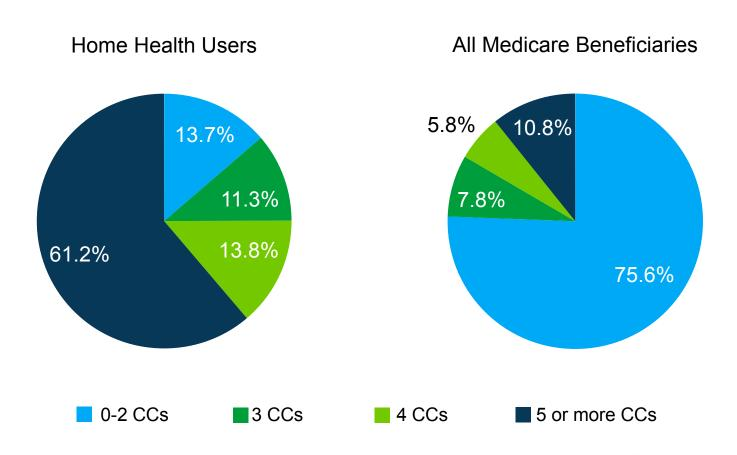
Prevalence of Chronic Conditions Among Home Health Users, Michigan

Percentage of Home Health Users by Number of Chronic Conditions (CCs) Compared to all Medicare Beneficiaries, 2012



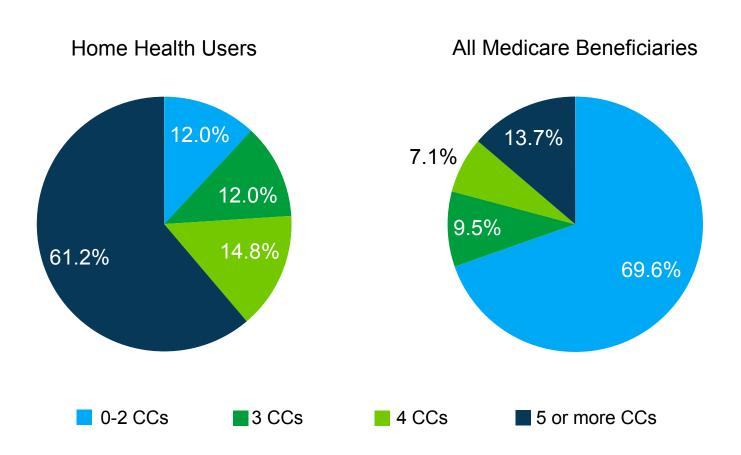
Prevalence of Chronic Conditions Among Home Health Users, Minnesota

Percentage of Home Health Users by Number of Chronic Conditions (CCs) Compared to all Medicare Beneficiaries, 2012



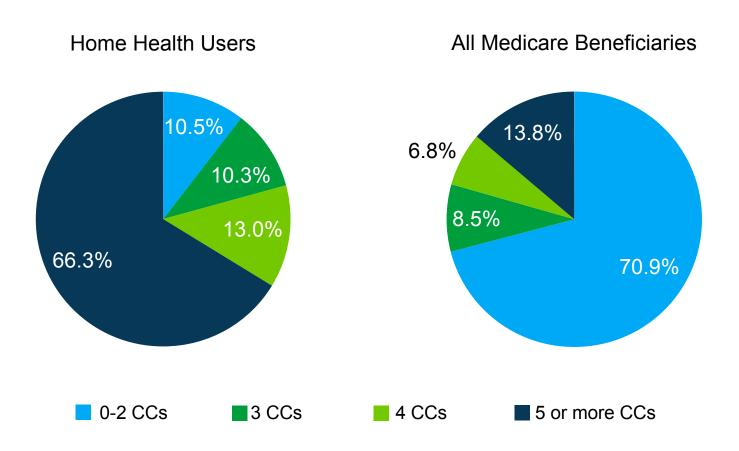
Prevalence of Chronic Conditions Among Home Health Users, Mississippi

Percentage of Home Health Users by Number of Chronic Conditions (CCs) Compared to all Medicare Beneficiaries, 2012



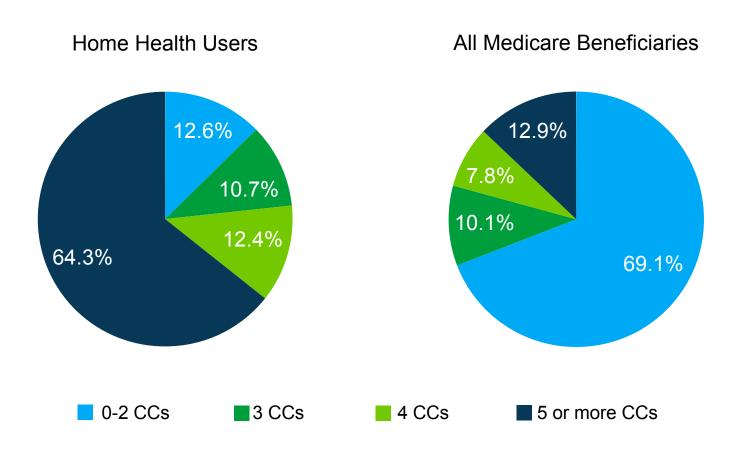
Prevalence of Chronic Conditions Among Home Health Users, Missouri

Percentage of Home Health Users by Number of Chronic Conditions (CCs) Compared to all Medicare Beneficiaries, 2012



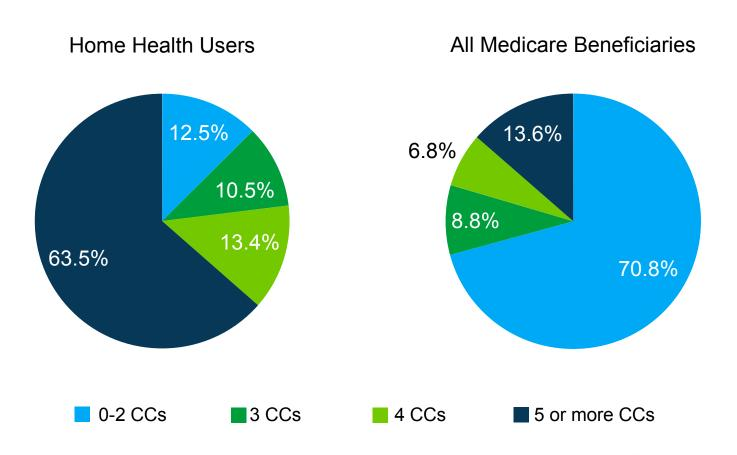
Prevalence of Chronic Conditions Among Home Health Users, Montana

Percentage of Home Health Users by Number of Chronic Conditions (CCs) Compared to all Medicare Beneficiaries, 2012



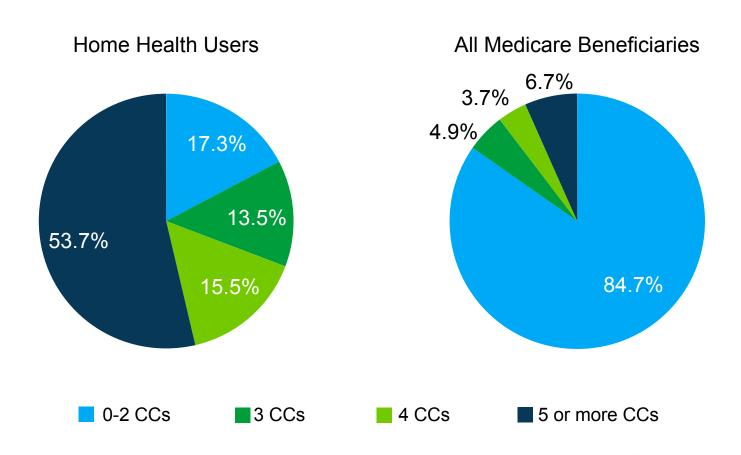
Prevalence of Chronic Conditions Among Home Health Users, Nebraska

Percentage of Home Health Users by Number of Chronic Conditions (CCs) Compared to all Medicare Beneficiaries, 2012



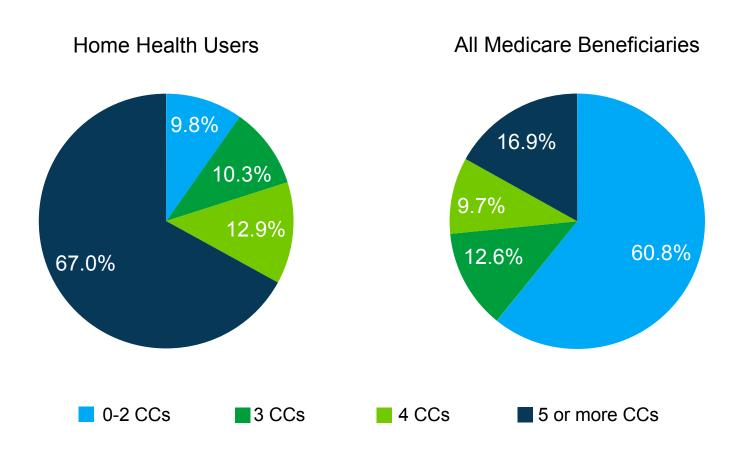
Prevalence of Chronic Conditions Among Home Health Users, Nevada

Percentage of Home Health Users by Number of Chronic Conditions (CCs) Compared to all Medicare Beneficiaries, 2012



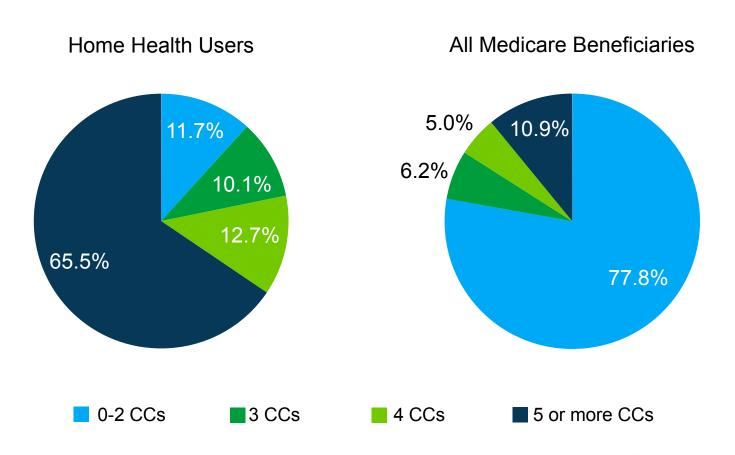
Prevalence of Chronic Conditions Among Home Health Users, New Hampshire

Percentage of Home Health Users by Number of Chronic Conditions (CCs) Compared to all Medicare Beneficiaries, 2012



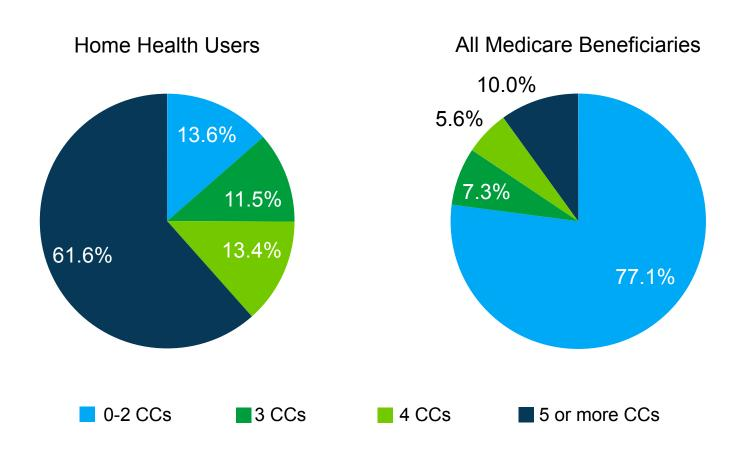
Prevalence of Chronic Conditions Among Home Health Users, New Jersey

Percentage of Home Health Users by Number of Chronic Conditions (CCs) Compared to all Medicare Beneficiaries, 2012



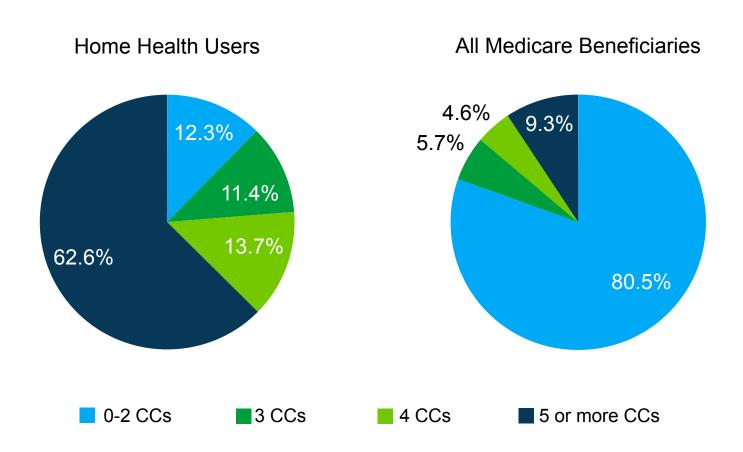
Prevalence of Chronic Conditions Among Home Health Users, New Mexico

Percentage of Home Health Users by Number of Chronic Conditions (CCs) Compared to all Medicare Beneficiaries, 2012



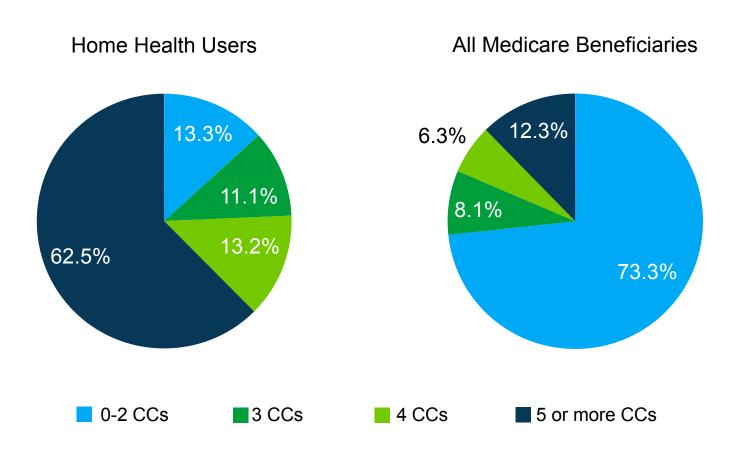
Prevalence of Chronic Conditions Among Home Health Users, New York

Percentage of Home Health Users by Number of Chronic Conditions (CCs) Compared to all Medicare Beneficiaries, 2012



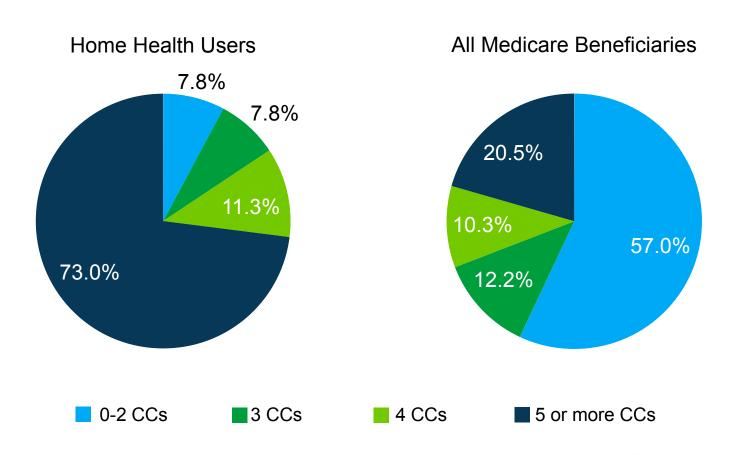
Prevalence of Chronic Conditions Among Home Health Users, North Carolina

Percentage of Home Health Users by Number of Chronic Conditions (CCs) Compared to all Medicare Beneficiaries, 2012



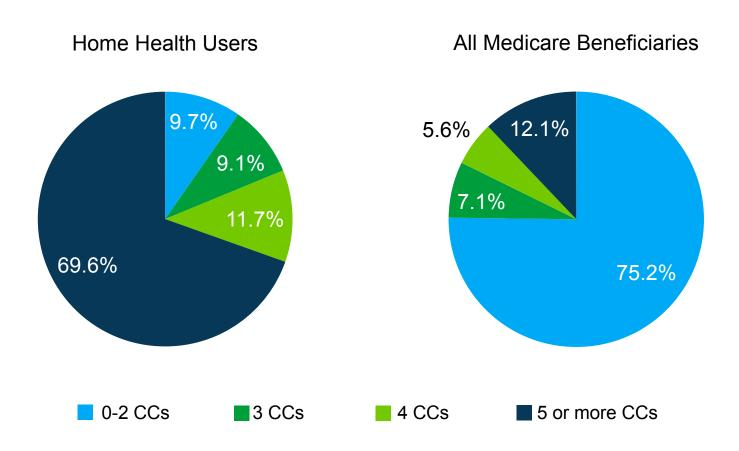
Prevalence of Chronic Conditions Among Home Health Users, North Dakota

Percentage of Home Health Users by Number of Chronic Conditions (CCs) Compared to all Medicare Beneficiaries, 2012



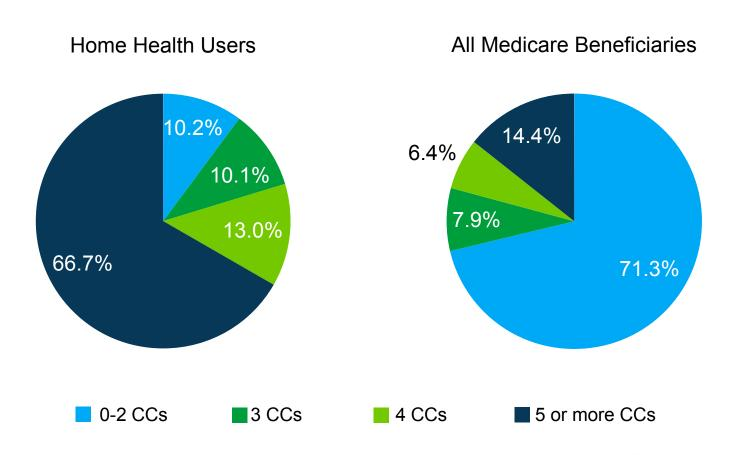
Prevalence of Chronic Conditions Among Home Health Users, Ohio

Percentage of Home Health Users by Number of Chronic Conditions (CCs) Compared to all Medicare Beneficiaries, 2012



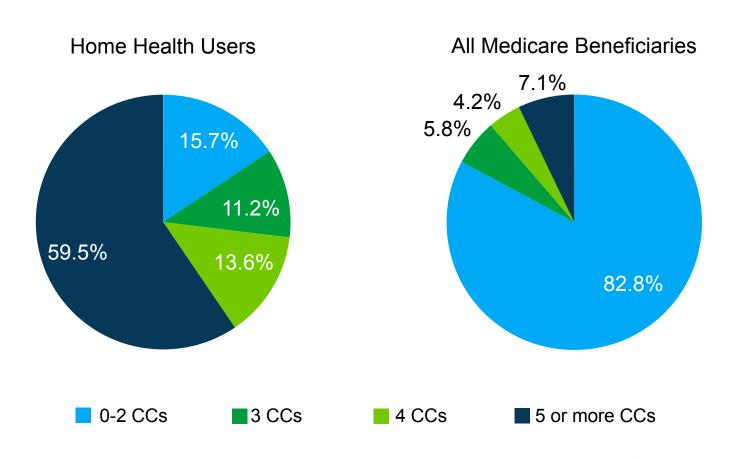
Prevalence of Chronic Conditions Among Home Health Users, Oklahoma

Percentage of Home Health Users by Number of Chronic Conditions (CCs) Compared to all Medicare Beneficiaries, 2012



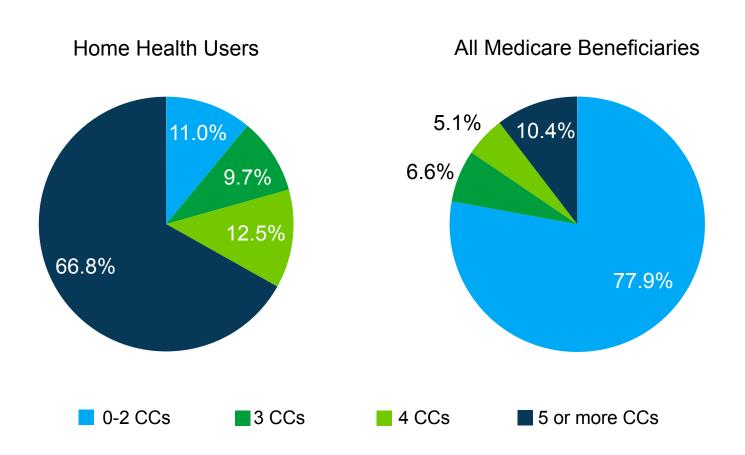
Prevalence of Chronic Conditions Among Home Health Users, Oregon

Percentage of Home Health Users by Number of Chronic Conditions (CCs) Compared to all Medicare Beneficiaries, 2012



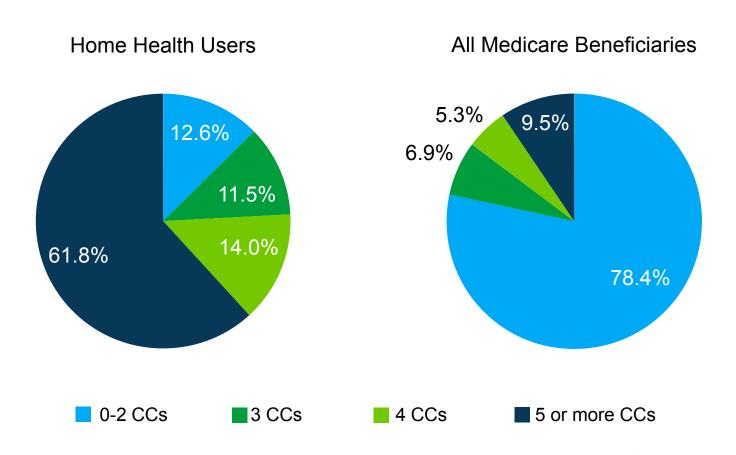
Prevalence of Chronic Conditions Among Home Health Users, Pennsylvania

Percentage of Home Health Users by Number of Chronic Conditions (CCs) Compared to all Medicare Beneficiaries, 2012



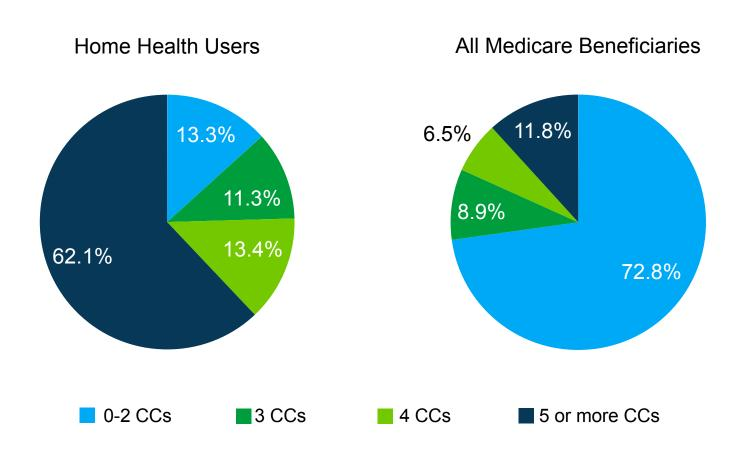
Prevalence of Chronic Conditions Among Home Health Users, Rhode Island

Percentage of Home Health Users by Number of Chronic Conditions (CCs) Compared to all Medicare Beneficiaries, 2012



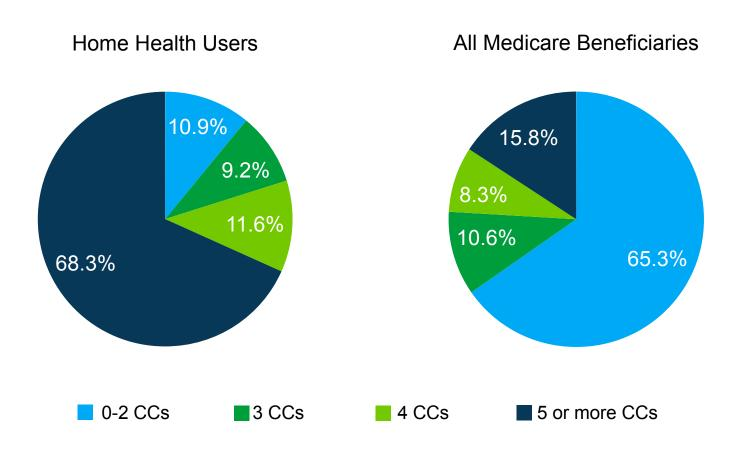
Prevalence of Chronic Conditions Among Home Health Users, South Carolina

Percentage of Home Health Users by Number of Chronic Conditions (CCs) Compared to all Medicare Beneficiaries, 2012



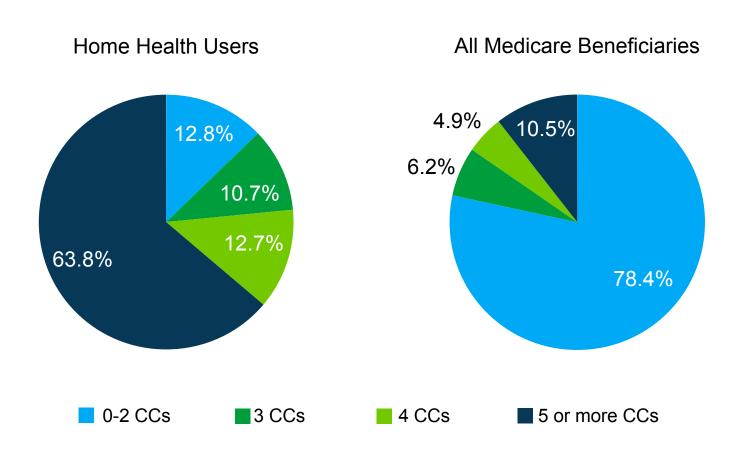
Prevalence of Chronic Conditions Among Home Health Users, South Dakota

Percentage of Home Health Users by Number of Chronic Conditions (CCs) Compared to all Medicare Beneficiaries, 2012



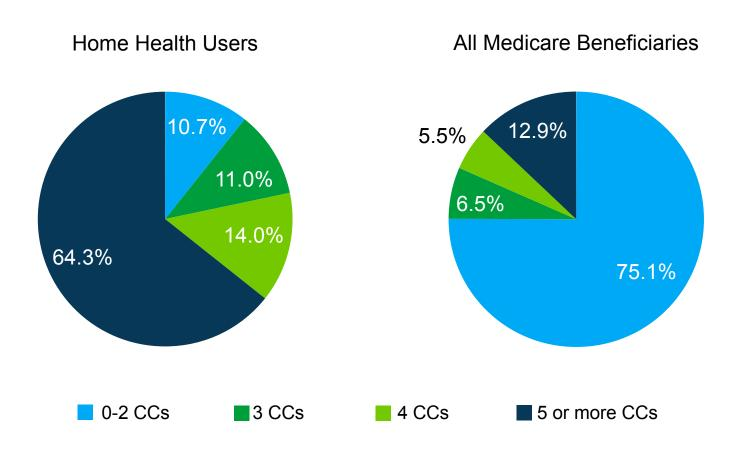
Prevalence of Chronic Conditions Among Home Health Users, Tennessee

Percentage of Home Health Users by Number of Chronic Conditions (CCs) Compared to all Medicare Beneficiaries, 2012



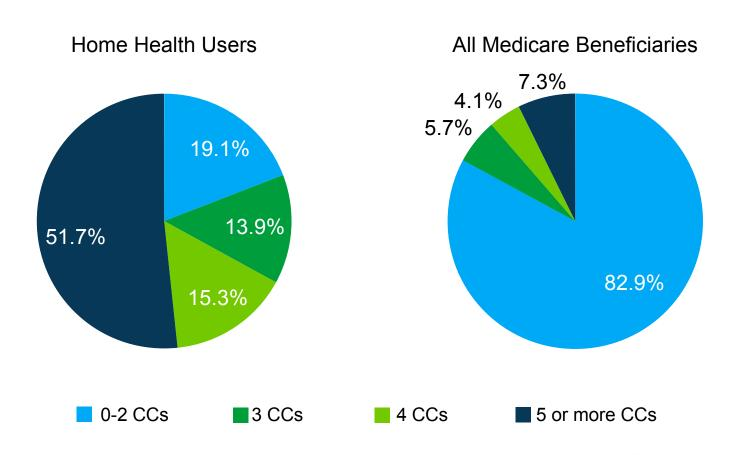
Prevalence of Chronic Conditions Among Home Health Users, Texas

Percentage of Home Health Users by Number of Chronic Conditions (CCs) Compared to all Medicare Beneficiaries, 2012



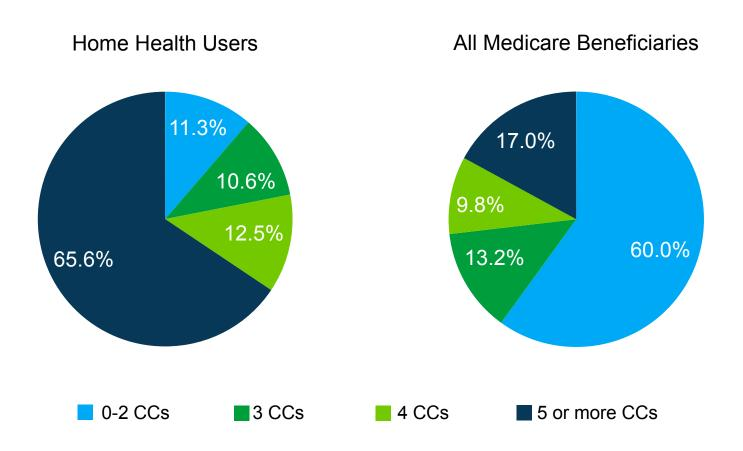
Prevalence of Chronic Conditions Among Home Health Users, Utah

Percentage of Home Health Users by Number of Chronic Conditions (CCs) Compared to all Medicare Beneficiaries, 2012



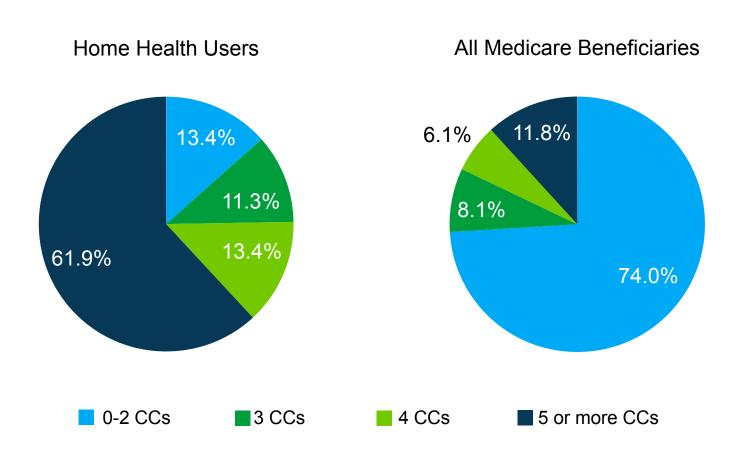
Prevalence of Chronic Conditions Among Home Health Users, Vermont

Percentage of Home Health Users by Number of Chronic Conditions (CCs) Compared to all Medicare Beneficiaries, 2012



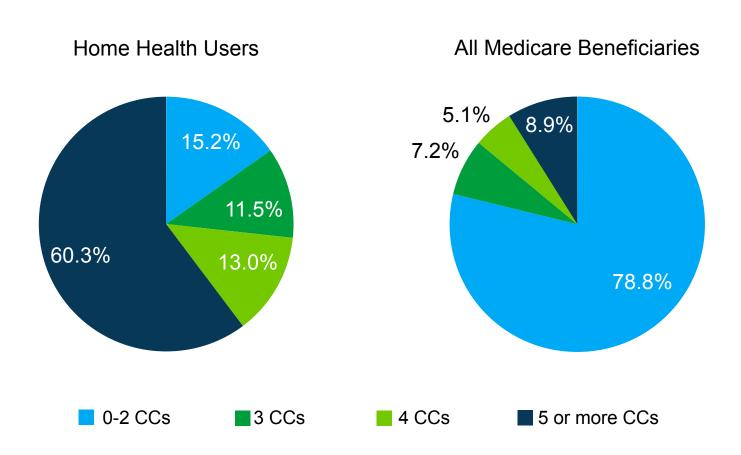
Prevalence of Chronic Conditions Among Home Health Users, Virginia

Percentage of Home Health Users by Number of Chronic Conditions (CCs) Compared to all Medicare Beneficiaries, 2012



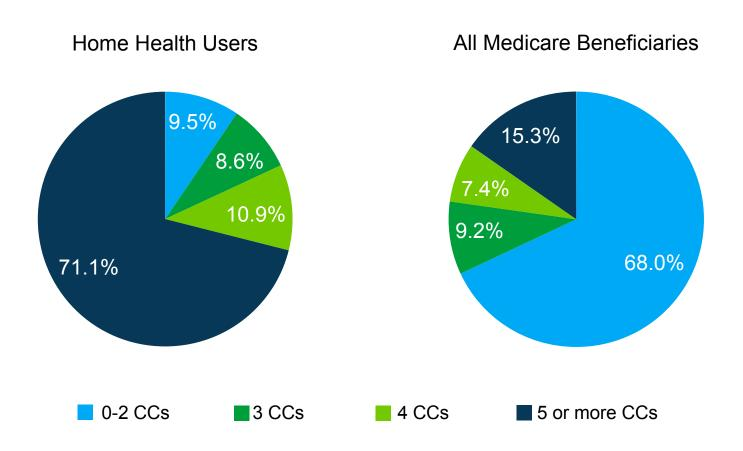
Prevalence of Chronic Conditions Among Home Health Users, Washington

Percentage of Home Health Users by Number of Chronic Conditions (CCs) Compared to all Medicare Beneficiaries, 2012



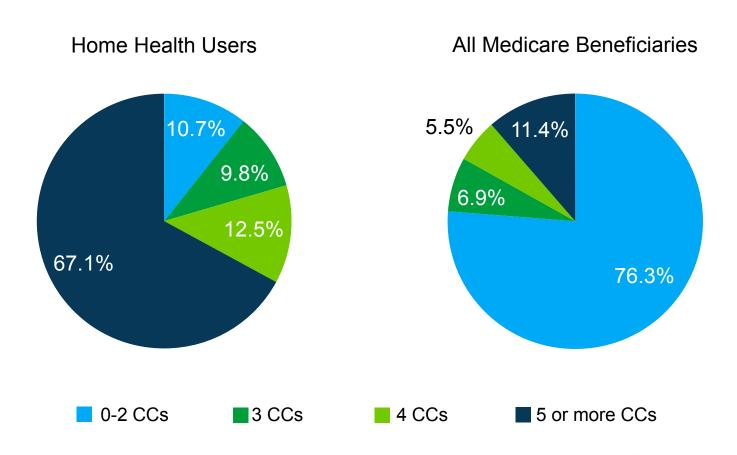
Prevalence of Chronic Conditions Among Home Health Users, West Virginia

Percentage of Home Health Users by Number of Chronic Conditions (CCs) Compared to all Medicare Beneficiaries, 2012



Prevalence of Chronic Conditions Among Home Health Users, Wisconsin

Percentage of Home Health Users by Number of Chronic Conditions (CCs) Compared to all Medicare Beneficiaries, 2012



Prevalence of Chronic Conditions Among Home Health Users, Wyoming

Percentage of Home Health Users by Number of Chronic Conditions (CCs) Compared to all Medicare Beneficiaries, 2012

